

Part Numbering

2410 W LF 2000A 072V (A)

(1) (2) (3) (4) (5) (6)

- (1) Size code: Standard EIA Chip Size
- (2) Company code: Wayon Chip Fuse
- (3) Series code: LF series
- (4) Current rating code:2000A-20A
- (5) Voltage rating code:072V-72VDC
- (6) Supplementary Code: The default is empty, alphabet and number denoting customer code or package code.

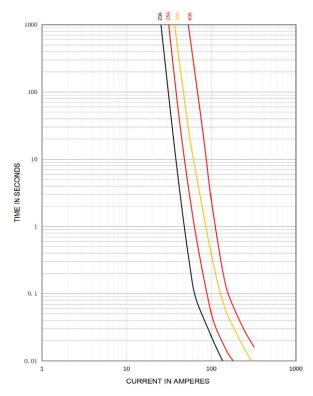
Electrical Characteristics

Part number	Current Rating	Voltage Rating	Interrupting Ratings	Nominal Cold DCR	Nominal I ² t	Marking Code
	Α	v	Α	mΩ	(A²s)	
2410WLF2000A072V	20	72V DC	500A@72V DC	1.98	220	20F
2410WLF2500A072V	25			1.53	420	25F
2410WLF3000A072V	30			1.04	990	30F
2410WLF4000A063V	40	63V DC	500A@63V DC	0.9	1600	40F

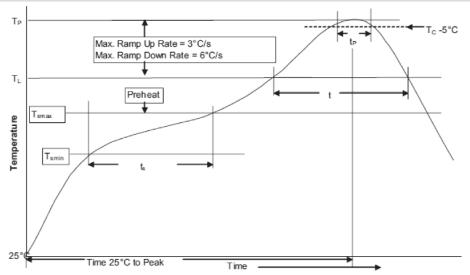
Notice: 1. Permissible continuous operating current is ≤100% at ambient temperature of 23° C (73.4° F)

2. The current values used for calculating I2T should be 10In current.

Average Clear-Time Curves



Solder Reflow Recommendations



Recommended conditions for hand soldering:

1.Infrared Reflow: Temperature: 260 °C	Profile Feature		Pb-Free Assembly
Time: 5sec Max.	Average Ramp-UP Rate(Tsmax to Tp)		3℃/s Max.
Recommend reflow profile		Temperature Min(Ts min)	150 ℃
	Preheat	Temperature Max(Ts max)	200 ℃
2.Wave Soldering		Time(Tsmin to Ts max)	60sec~120sec
Reservoir Temperature: 260 °C Time in Reservoir: 10sec Max.	Liquidous temperature(T∟) Time at liquidous(t∟)		217℃ 60~150s
	Peak package body temperature(Tp)		260 ℃
	Time (tP) within 5°C of the specified classification temperature (Tc)		30s
	Average ramp-down rate (T _p to T _{smax})		6℃/s Max.
	Time (2	25 $◦C$ to Peak Temperature)	8 minutes Max.

Reliability Tests:

No.	Test	Requirement	Test condition	Test reference
1	High Temperature Test	DCR change ≤±10%,Conforming to Clear-Time characteristics	85°C,96hours.	Refer to WAYON Standard
2	Low Temperature Test	DCR change ≤±10%,Conforming to Clear-Time characteristics	-40°C,96hours.	Refer to WAYON Standard
3	High Humidity Test	DCR change ≤±10%,Conforming to Clear-Time characteristics	40°C,95%RH, 96hours.	Refer to WAYON Standard
4	Thermal shock	DCR change ≤±10%,Conforming to Clear-Time characteristics	-40°C/30min,85°C/30min, 100cycles	MTL-STD-202 Method 107
5	Falling Shock Test	DCR change ≤±10% No mechanical damage	from 75 cm high natural land on flat plate	Refer to WAYON Standard

Electrical Specifications:

Clear-Time Characteristics:

Same as specified on the Short Form Data Sheet

Insulation Resistance after Opening:

20,000 ohms minimum when cleared with rated voltage applied. Fuse clearing under low voltage conditions may result in lower after clearing insulation resistance values. (Note: Under normal fault conditions (low or rated voltage conditions), WAYON chip fuses provide sufficient after clearing insulation resistance values for circuit protection.)

Current Carrying Capacity:

100% rated current at +25°C ambient for 4 hours minimum when evaluated per MIL-PRF-23419

Interrupt Ratings:

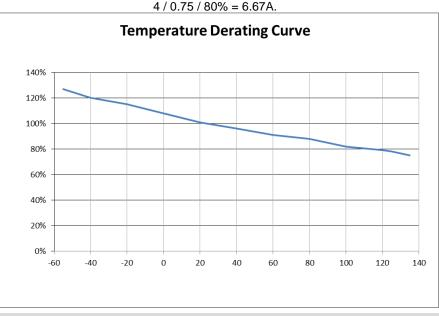
Same as specified on the Short Form Data Sheet

Fuse Selection and Temperature De-rating Guideline:

The ambient temperature affects the current carrying capacity of fuses. When a fuse is operating at a temperature higher than 25°C, the fuse shall be "de-rated".

To select a fuse from the catalog, the following rule may be followed: Catalog Fuse Current Rating = Nominal Operating Current / 0.75 / % De-rating at the maximum operating temperature.

Example: At 100°C, % De-rating is 80%. The nominal operating current is 4A. The current rating for fuse selected from the catalog shall be:



Packaging and Storage:

Storage

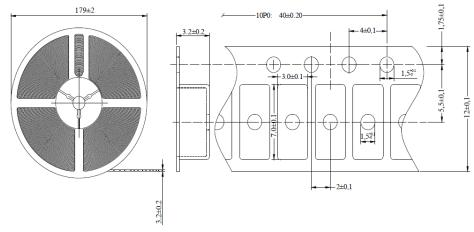
The maximum ambient temperature shall not exceed 40 $^{\circ}$ C. Storage temperatures higher than 40 $^{\circ}$ C could result in the deformation of packaging materials. The maximum relative humidity recommended for storage is 70%. High humidity with high temperature can accelerate the oxidation of the solder plating on the termination and reduce the solderability of the components. Sealed plastic bags with desiccant shall be used to reduce the oxidation of the termination and shall only be opened prior to use. The products shall not be stored in areas where harmful gases containing sulfur or chlorine are present.

Packaging

WAYON's chip fuse are provided on tape-and-reel for use in pick-and-place machines or in bulk for special applications. Both tape-and-reel and bulk products are sealed in plastic bags with desiccant.

Packaging Data

1000pcs/Reel



Cautions and warnings:

1、Handling

- > CHIP FUSE must not be dropped. Chip-offs must not be caused during handling of FUSEs.
- > Components must not be touched with bare hands. Gloves are recommended.
- Avoid contamination of fuse surface during handling.

2、Soldering

- Use resin-type flux or non-activated flux.
- Insufficient preheating may cause ceramic cracks.
- > Rapid cooling by dipping in solvent is not recommended.
- > Complete removal of flux is recommended.

3、Mounting

- Electrode must not be scratched before/during/after the mounting process.
- Contacts and housings used for assembly with fuses have to be clean before mounting.
- During operation, the fuse's surface temperature can be very high (ICL). Ensure that adjacent components are placed at a sufficient distance from the fuse to allow for proper cooling of the fuses.
- Ensure that adjacent materials are designed for operation at temperatures comparable to the surface temperature of the fuse. Be sure that surrounding parts and materials can withstand this temperature.
- > Avoid contamination of fuse surface during processing.

4、Operation

- Use fuses only within the specified operating temperature range.
- Environmental conditions must not harm the fuses. Use fuses only in normal atmospheric conditions.
- Contact of chip fuses with any liquids and solvents should be prevented. It must be ensured that no water enters the chip fuse (e.g. through plug terminals). For measurement purposes (checking the specified resistance vs. temperature), the component must not be immersed in water but in suitable liquids (e.g. Galden).
- Avoid dewing and condensation.

Notice:

Specifications of the products displayed herein are subject to change without notice. We assume no

responsibility or liability for any errors or inaccuracies.

Information contained herein is intended to provide a product description only. No license, express or implied, by estoppel or otherwise, to any intellectual property rights is granted by this document. Except as provided in Wayon's terms and conditions of sale for such products, Wayon assumes no liability whatsoever, and disclaims any express or implied warranty, relating to sale and/or use of Wayon products including liability or warranties relating to fitness for a particular purpose, merchantability, or infringement of any patent, copyright, or other intellectual property right.